MBUG 2013

Automated Holds for A/R and Others
Presented By: Sandi South
Itawamba Community College
September 16, 2013



Session Rules of Etiquette

- Please turn off your cell phone
- If you must leave the session early, please do so discreetly
- Please avoid side conversation during the session



Introduction

- Overview of Automated Hold/Release Process
- Steps to set-up
- The Processes
- Hints



Overview

- Auto/hold release process TGPHOLD
- Run in Batch or in Sleep/wake
 - Batch holds that use rules or population selection
 - Sleep/wake holds that use rules
- Processing Options
 - Account balance rules
 - Aging balance rules
 - Population Selection



Set-Up Steps

Forms:

- TTVRHLD Auto Hold Validation Form
- STVHLDD Hold Type Code Validation Form
- TGAHOLD Auto Hold Rules Form
- GLRSLCT Population Selection Definition Rules Form (Optional)



TTVRHLD

Setup code for various type of hold rules

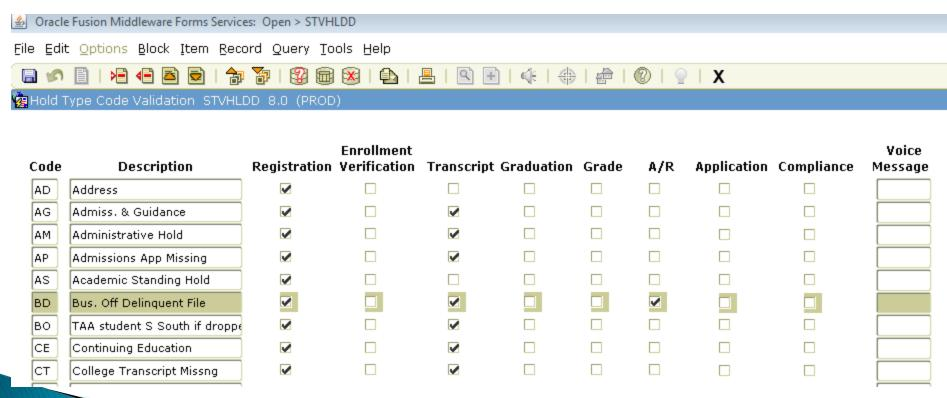
Oracle Fusion Middleware Forms Services	: Open > TTVRF	HLD	
<u>File Edit Options Block Item Recor</u>	d Query <u>T</u> o	ols <u>H</u> elp	
	🗗 🖞 📾	🗷 🖺 🖺 🔍 🕦 ﴿ ﴿	🖆 🕲 🍚 🗶
Auto Hold Validation TTVRHLD 8.0	(PROD)		
	Code	Description	Activity Date
	AR	Accounts Receivable Hold	04-APR-2008
			09-SEP-2013



STVHLDD

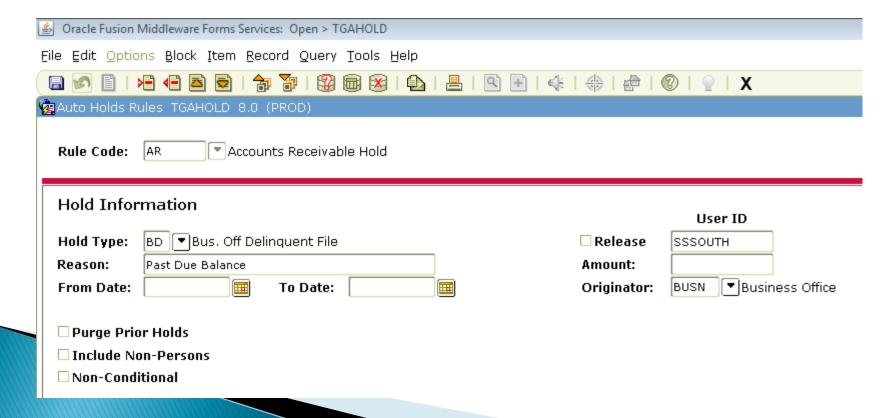
Hold Code that will be used on SOAHOLD

(This code will probably already be set up)



TGAHOLD

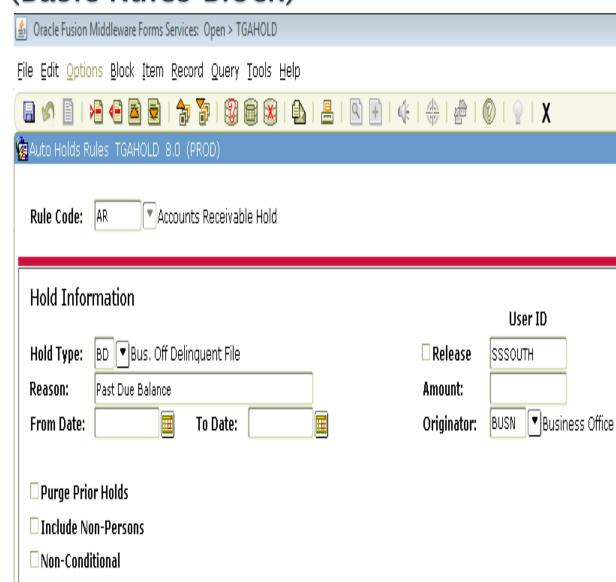
- Create basic rules for the hold
- Create account rules that determines the accounts to be placed on hold



TGAHOLD

(Basic Rules Block)

- Hold type
- Release **
- Reason
- Dates
- Originator
- Purge Prior Holds
- Include Non-Persons
- Non-Conditional (ignores account rules)
- ** Be careful if you check release indicator. Only that User ID can release that hold.

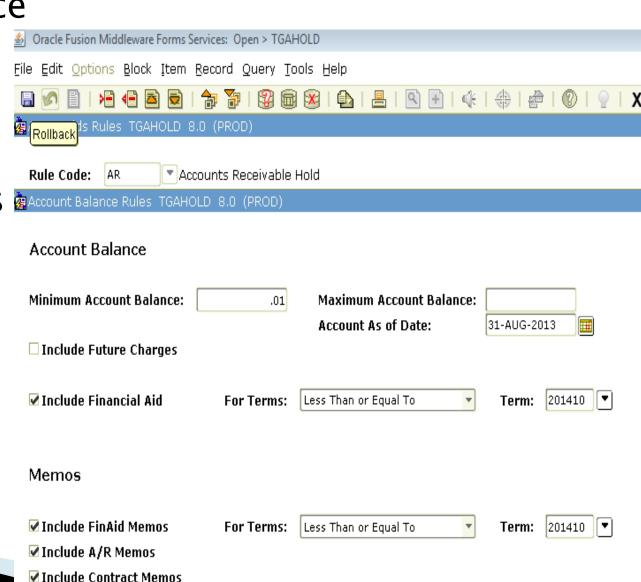


TGAHOLD (Account Rules Block)

Account Balance

(min/max)

- As of Date
- Include F/A
- Include Memos



TGAHOLD (Account Rules Block - Continued)

Options

For Terms: Not Equal To

Equal To

Less Than

Greater Than

Less Than or Equal To

Greater Than or Equal To

✓ Include Financial Aid	For Terms:	Less Than or Equal To	•	Term: 201410 ▼
Memos				
✓ Include FinAid Memos	For Terms:	Less Than or Equal To	-	Term: 201410 ▼
✓ Include A/R Memos				
☑ Include Contract Memos				

TGAHOLD (Account Aging Rule Block)

Aging Date:

Minimum Aging Days: Maximum Aging Days:

Minimum Aging Balance:

Maximum Aging Balance:

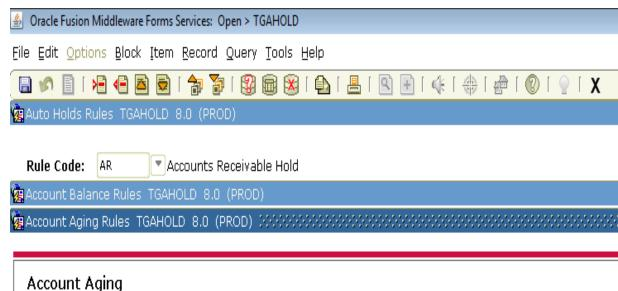
Due Date

30

10.00

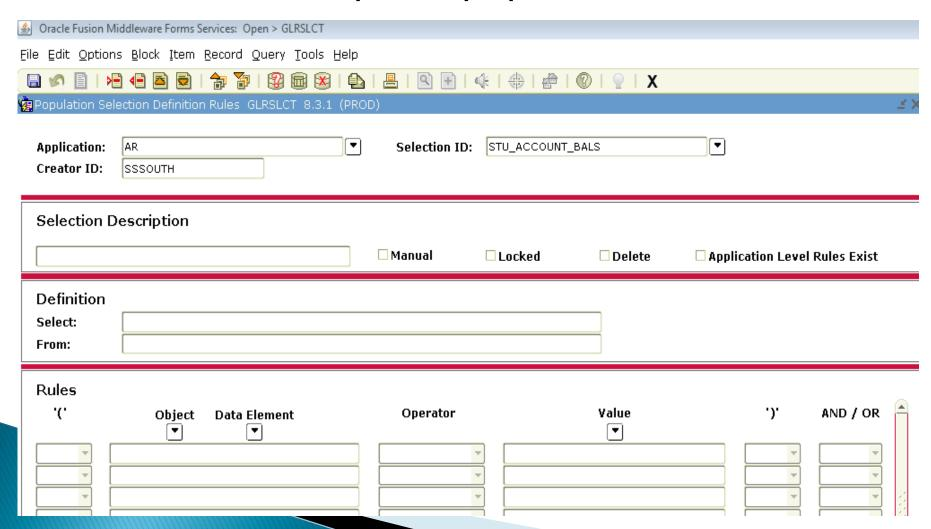
- Aging Date Effective date
 - Bill date
 Due date
- Aging Days
- Aging Balance

(I leave these blocks blank.)



GLRSLCT - Population Selection Definition Rules Form

Create rule to pull a population



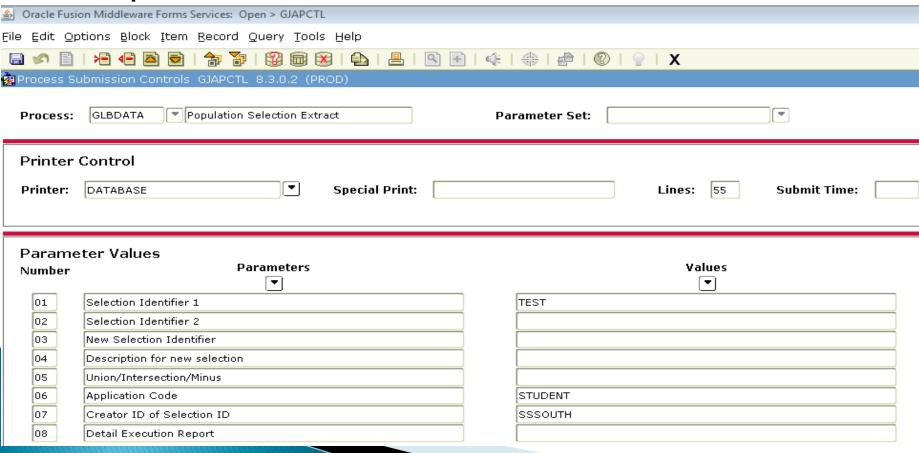
Processes

- GLBDATA Population Selection Extract
 - (Optional)
- TGPHOLD Auto Hold Release Process



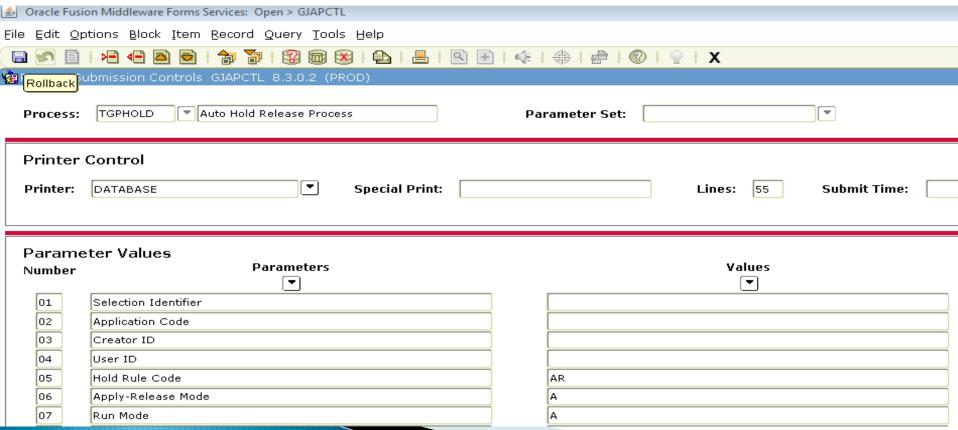
GLBDATA - Population Selection Extract

- Optional
- Only if using a population selection
- Run prior to TGPHOLD



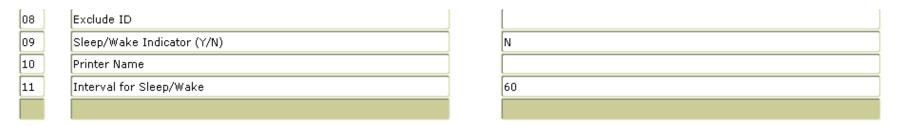
TGPHOLD - AUTO Hold Release Process

- Hold rules without a population selection
- 01-04....leave blank
- 05 Hold Rule Code
- 06 Apply-Release Mode (A=Apply, R=Release, B=Both)
- 07 Run Mode A=Audit, U=Update



TGPHOLD (Continued)

- Parameters 8 11
- 08 Exclude ID
- 09 Sleep/Wake Indicator (N)
- 10 Printer Name (Blank)
- 11 Interval for Sleep/Wake (60)



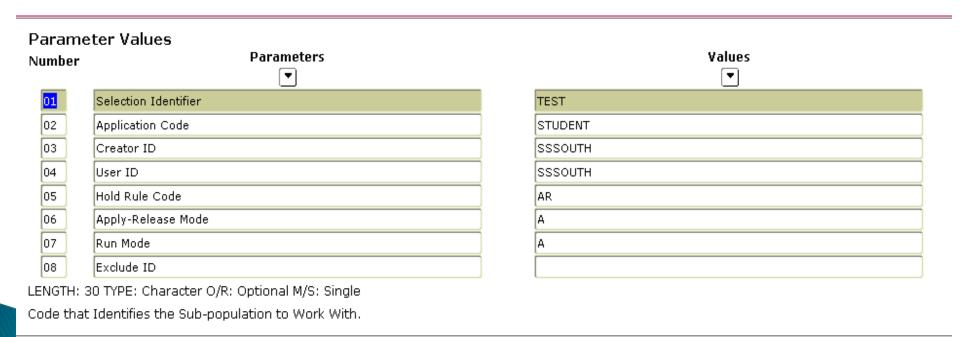
Sleep/wake process - holds that use rules:

- 09 Sleep/Wake Indicator (Y)
- 10 Printer Name
- 11 Interval for Sleep/Wake (60)

TGPHOLD - Auto Hold Release Process

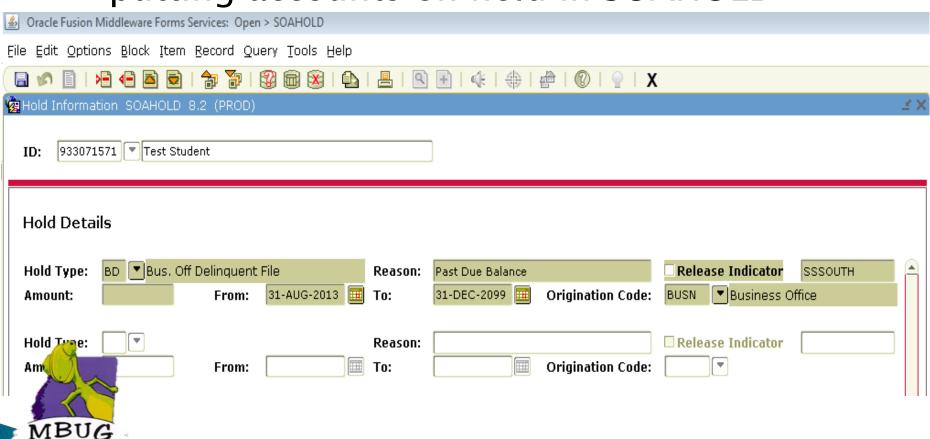
Running a Population Selection

- Enter Parameters 01–04 for Population Selection
- Can run with rules and without rules



SOAHOLD - Hold Information

End Result of TGPHOLD process is putting accounts on hold in SOAHOLD



Hints

MBUG

On TGPHOLD parameter 06 NEVER set to "B" (Both)

Applies holds then releases

- On TGPHOLD parameter 07 always run in "A" (Audit) first then review then run in "U" (Update)
- I don't release accounts with zero balances unless it's a population selection because it will release accounts that have been written off as bad debt. These accounts have zero balances but need to be kept on hold.
 - After setting up, the only two forms I use to run process with rules is TGAHOLD (to change date and term) and TGPHOLD

Summary

- Apply/release holds using rules
- Apply/release holds for populations with rules
- Apply/release holds to populations
- Run in batch
- Run in sleep/wake with rules
- Set up codes (TTVRHLD, STVHLDD)
- Set up rules (TGAHOLD, GLRSLCT)
- Processes (GLBDATA, TGPHOLD)



Questions & Answers

MBUG

